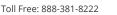



Performance-PCs.com

1701 R. J. Conlan Blvd. NE, Unit #5 Palm Bay, FL 32905, USA



Like Us Facebook





www.performance-pcs.com sales@performance-pcs.com

# SATA to eSATA Front Port Mount - 30 Inches

## \$11.95

#### **Product Images**



### Short Description

#### **Product Details:**

This cable converts an internal SATA port on motherboard to the front panel of computer system to an eSATA connector. Note the flat panel piece in the picture is NOT incuded and is mainly shown for the purpose to show of how it is mounted.


Features:

Specifications:

CONNECTORS eSATA female SATA male

CABLE SATA cable (UL E209329) Length - 2.5 feet (762 mm)

HEADER CONNECTION GUIDES



-SATA MALE CONNECTOR

ORIENTATION OF CONNECTOR GUIDED BY TOUNGE & GROOVE

SATA FEMALE CONNECTORS ON MOTHERBOARD

Simply plug the SATA male connector into the SATA female connector on the motherboard. Note that the orientation of the connection is guided by the tongue and groove mechanism on the two connectors.

## Description

#### Product Details:

This cable converts an internal SATA port on motherboard to the front panel of computer system to an eSATA connector. Note the flat panel piece in the picture is NOT incuded and is mainly shown for the purpose to show of how it is mounted.


Features:

Specifications:

CONNECTORS eSATA female SATA male

CABLE SATA cable (UL E209329) Length - 2.5 feet (762 mm)

HEADER CONNECTION GUIDES



-SATA MALE CONNECTOR

ORIENTATION OF CONNECTOR GUIDED BY TOUNGE & GROOVE

SATA FEMALE CONNECTORS ON MOTHERBOARD

Simply plug the SATA male connector into the SATA female connector on the motherboard. Note that the orientation of the connection is guided by the tongue and groove mechanism on the two connectors.

## Additional Information

SKU	SATA-ESATA-PORT
Weight	0.3000
Cable Type	SATA Power Extension

